





# MH 47 TC 1242

# What a legend looks like.

Bold. Charismatic. Extraordinary. The new Hyundai CRETA is symbolic of all things impressive no matter how you look at it. Its black chrome parametric grille makes a striking impression. Its new horizon LED positioning lamp & DRLs and quad beam LED headlamps in the front give the SUV an unmistakable presence on the road. The rear profile is also sculpted with refreshingly new elements like the connecting LED tail lamps that announce its departure.





Connecting LED tail lamps



Horizon LED positioning lamps & DRLs







R17 (D=436.6 mm) Diamond cut alloys



LED rear turn signal with sequential function Front turn signal with sequential function

Other features: Puddle lamp with welcome function | Chrome outside door handles | Front & rear skid plate Integrated rear spoiler with LED HMSL (high mounted stop lamp)



# Discover spatial artistry.

Overwhelming presence and discreet glamour. With its symphony of space, the new Hyundai CRETA is a work of art. In the new Hyundai CRETA, every journey is a moving moment – even when stationary. Be it the refined cockpit or the comfortable second row, one always has the best seat. The interior is the soul of the new Hyundai CRETA.



Seamlessly integrated infotainment and cluster screen



Rear window sunshade



Power driver seat - 8 way

Other features: Driver rear view monitor | Front row ventilated seats | Voice enabled smart panoramic sunroof 60:40 split rear seat with 2-step recline



# Always forward thinking.

Stand above it all and yet stay completely connected with your world. When it comes to technology, connectivity and infotainment, the new Hyundai CRETA is equipped with the most advanced features. The innovative Hyundai Bluelink app, Home-to-Car with Alexa gives you the power to control your car from the comfort of your home or office.





Dual zone automatic temperature control (DATC)



Bose premium sound system (8 speakers)

Other features: USB charger C-Type (Front – 1 and Rear – 2) | Embedded VR commands In-built music streaming application JioSaavn (with 1 year complimentary subscription)



Home to car (H2C) with Alexa











Forward Collision - Avoidance Assist - Car (FCA-Car) & Forward Collision Warning (FCW)



Forward Collision - Avoidance Assist - Pedestrian (FCA-Ped) Forward Collision - Avoidance Assist - Cycle (FCA-Cyl)

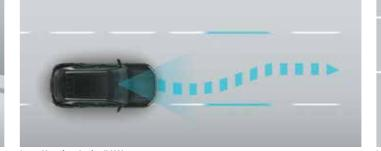




Forward Collision - Avoidance Assist -Junction Turning (FCA-JT)



Blind-spot Collision - Avoidance Assist (BCA) & Blind-spot Collision Warning (BCW)



Lane Keeping Assist (LKA)



Lane Departure Warning (LDW)

## **Hyundai** SmartSense Level 2 ADAS.



Driver Attention Warning (DAW)



Safe Exit Warning (SEW)



Smart Cruise Control with Stop & Go (SCC with S&G)



Lane Following Assist (LFA)



High Beam Assist (HBA)



Leading Vehicle Departure Alert (LVDA)

The new Hyundai CRETA is alive with Hyundai SmartSense-Level 2 ADAS. It assists the driver by deploying advanced safety features thereby making the road safe for the passengers and the pedestrians as well. Now you can look forward in a relaxed manner and devote yourself to the most important thing, the pleasure of driving. And let the advanced driver

assistance system be your reliable companion that ensures you master every challenge on the road with confidence.



Rear Cross - Traffic Collision - Avoidance Assist (RCCA) & Rear Cross - Traffic Collision Warning (RCCW)



# Protects what matters the most.

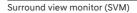




All wheel disc brakes

The new Hyundai CRETA comes equipped with 70+ advanced safety features including six airbags, as standard. This SUV is a reassuringly





secure sanctuary for its occupants.



Blind-spot view monitor (BVM)



Electric parking brake with auto hold



Tyre pressure monitoring system: Highline



# Adrenaline in DNA.

Powerfully distinctive design, impressive dimensions – The new Hyundai CRETA is an ultimate example of what happens when technological vision becomes a reality. It is as intrepid as it is agile. With the 1.5I petrol turbo under the hood, you would never be left wanting for power.







1.5l Petrol [6MT and IVT]

1.5I Diesel [6MT and 6AT]

1.5l Petrol turbo [7DCT]

### Drive modes







Norma

Eco

Sport





Paddle shifters

Traction control modes (snow, mud, sand)



# Knight has arrived.

If dark is your style, CRETA Knight will make you fall in love with it at the very first sight. Exuding great style and sophistication, it truly stands out with its all-black exteriors and an equally classy interiors with brass inserts. It combines great looks with legendary performance and lavish comfort. Go for it. Be undisputed. Be ultimate.





Black alloys with red calipers



Sporty metal pedals



All black interiors with brass coloured inserts

Other features: Exclusive Knight emblem | Front & rear painted black skid plate | Matte black Hyundai and CRETA emblems Painted black parametric radiator grille | Exclusive black upholstery with brass stitch & piping

# Shades of individuality.

The new Hyundai CRETA comes in the shade of your individuality.

Choose from an array of new and classic hues that best complement your style.



### **Exterior colours**





Fiery red



Atlas white



Titan grey



Robust emerald pearl



Ranger khaki



Atlas white with abyss black roof



All black interiors with brass coloured inserts.



Abyss black



Atlas white



Titan grey



Shadow grey with black roof



Robust emerald pearl



Atlas white with abyss black roof



Titan grey matte



Starry night

### **Kev features**

		E	EX	S	S(O)	Knight	SX	SX Tech	SX(O)	SX(O) Knight	Variant		E	EX	S	S(O)	Knight	SX	SX Tech	SX(O)	SX(O) Knight
Engine & trim plan											Integrated roof rails	Silver	-		S	S	-	S	S	S	-
1.5I MPi petrol	MT IVT	•		•	:	•	-	•	:	•	Parametric radiator	Painted black	-	-	-	-	S	-	-	-	S
4 EL LIO ODD: -1:1	MT	•		•		•	-	•		•	grille	Dark chrome	-	-	S	S	-	S	S	S	-
1.5I U2 CRDi diesel	AT	-	-	-	٠	•	-	-	•	•	Outside door handles		-	-	-	-	-	S	S	S	-
1.5l Turbo GDi petrol	I DCT	-	-	-	-	-	-	-	•	-	Outside door	Body colour	S	S	S	S	-	S	S	S	-
Safety	Driver & passenger	S	S	S	S	S	S	S	S	S	mirrors (ORVM)	Painted black Silver		- S	- S	S	S	- S	- S	- S	S
Airbag	Side & curtain	S	S	S	S	S	S	S	S	S	Side sill garnish	Painted black	-	-	-	-	S	-	-	-	S
ABS (Anti-lock braki	ing system) with EBD	S	S	S	S	S	S	S	S	S	Antenna	Shark fin	-	S	S	S	S	S	S	S	S
Electronic stability of		S	S	S	S	S	S	S	S	S		Micro roof	S	-	-	-	-	-	-	-	-
Vehicle stability mar Hill-start assist cont		S	S	S	S	S	S	S	S	S	Exclusive knight emb	Front	-	-	-	-	S	-	-	-	S
	toring system (TPMS) highline	S	S	S	S	S	S	S	S	S	Red brake calipers	Rear		-		-	-	-	-		S
Rear disc brakes	g(g	S	S	S	S	S	S	S	S	S	Rear spoiler	Body colour	S	S	S	S	-	S	S	S	-
	ners - driver & passenger	S	S	S	S	S	S	S	S	S	Rear Spoiler	Painted black	-	-	-	-	S	-	-	-	S
Driver anchor preter		S	S	S	S	S	S	S	S	S	Donaldson a seed	Lightening arch C-pillar	-	-	-	-	S	S	S	S	S
Height adjustable from 3 Point seat belts (al		S	S	S	S	S	S	S	S	S	Dual tone pack (Painted black)	Integrated roof rails Oustide door mirrors	- 1	-	-		S	S	S	S	S
Seatbelt reminder (a		S	S	S	S	S	S	S	S	S	(runited black)	Rear spoiler	-	-	-		S	S	S	S	S
ISOFIX		S	S	S	S	S	S	S	S	S	Interior										
Emergency stop sign		S	S	S	S	S	S	S	S	S	Interiors	Gray two tone interiors	S	S	S	S	-	S	S	S	-
Impact sensing auto Speed sensing auto		S	S	S	S	S	S	S	S	S		All black interiors with brass coloured inserts Fabric	- S	- S	- S	- S	S -		-	-	S
Inside door override		S	S	S	S	S	S	S	S	S		Semi leather ^	-	-	-	-	-	S	S	-	-
	w with auto up down & safety	-		-	-	-	S	S	S	S		Leather^	-	-	-		-	-	-	S	-
Immobilizer		S	S	S	S	S	S	S	S	S	Seat upholstery	Exclusive black fabric seat upholstery	-	-	-	-	S	-	-	-	-
Burglar alarm		S	S	S	S	S	S	S	S	S		Exclusive black leather^ seat upholstery with	-	-	-	-	-	-	-	-	S
Central locking	Day and night mirror	S	S	S	S	S	S -	S	S	S		brass coloured highlights Steering wheel			_			S	S	S	S
	Day and night mirror		3	3	3						Leather^ pack	Door armrest		-			-	-	-	S	S
Inside rear	with telematics switches	-		-	-	-	S	S	-	-		Gear knob	-	-	-		-	S	S	S	S
	Electro chromic mirror					-				S	Height adjustable	Front headrest	S	S	S	S	S	S	S	S	S
	(ECM) with telematics switches	-	-	-	-		-	-	S		rieigiit aujustable	Rear headrest	S	S	S	S	S	S	S	S	S
Automatic headlam		- S	- S	S	S	S	S	S	S	S	Driver seat adjust	Manual height adjust Electric 8 way	S	S -	S	S	S	S -	S -	- S	- S
Headlamp escort fur Rear defogger with t		-	-	S	S	S	S	S	S	S	Sporty metal pedals	Electric o way		-	-		S		-	-	S
Puddle lamps with w		-		-	-	-	S	S	S	S	60:40 split rear seat		S	S	S	S	S	S	S	S	S
	Rear parking sensors	S	S	S	S	S	S	S	S	S	2-step rear reclining	seat	S	S	S	S	S	S	S	S	S
Parking assist	Rear camera with dynamic guidelines	-	-	S	S	S	S	S	S	S	Rear window sunsha		-	-	S	S	S	S	S	S	S
D.i	Front parking sensors	-	-	-	-	-	-	-	S	S	Soothing amber amb		-	-	-	-	-	S	S	S	S
Driver rear view mor	Forward Collision Warning (FCW)		-		S	S -	S	S	S	S	Rear seat headrest co Inside door handles (		-	-	- S	S	- S	S	S	S	S
	Forward Collision - Avoidance Assist										Door scuff plates	, metal milany	S	S	S	S	S	S	S	S	S
	- Car (FCA-Car)	-	-	-	-	-	-	S	S	S	Rear parcel tray		-	-	S	S	S	S	S	S	S
	Forward Collision - Avoidance Assist	-				-	-	S	S	S	D-Cut steering whee		S	S	S	S	S	S	S	S	S
	- Pedestrian (FCA-Ped)										Comfort & convenie	Smart panoramic	-	-		S	S				
	Forward Collision - Avoidance Assist - Cycle (FCA-Cyl)	-	-	-	-	-	-	S	S	S	Sunroof	Voice enabled smart panoramic		-	-	-	-	- S	- S	S	S
	Forward Collision - Avoidance Assist								_			Manual	S	S	S		-	-	-	-	-
	- Junction Turning (FCA-JT)	-	-	-	-	-	-	S	S	S	Air conditioning	Dual zone automatic temperature				s	S	S	S	S	S
Hyundai SmartSense		-	-	-	-	-	-	S	S	S		control (DATC)					J				
(Advanced driver	Blind-spot Collision - Avoidance Assist (BCA)	-	-	-	-	-	-	S	S	S	Front row ventilated Electric parking brake		-	-	-	- S*	- S*	-	- S*	S	S
assistance system)	Lane Keeping Assist (LKA) Lane Departure Warning (LDW)	-	-	-	-	-	-	S	S	S	Smartphone wireless			-		-	- -	S	S	S	S
	Driver Attention Warning (DAW)	-	-	-	-	-	-	S	S	S	Drive mode select (E		-	-	-	S*	S*	-	S*	S*	S*
		-	-	-	-	-	-	S	S	S		les (Snow, Mud, Sand)	-	-	-	S*	S*	-	S*	S*	S*
	Safe Exit Warning (SEW)										Paddle shifters					S*	S*	-	S*	S*	S*
	Smart Cruise Control with Stop	-		-	-	-	-	S*	S*	S*			-	-	-				S	S	S
	Smart Cruise Control with Stop & Go (SCC with S&G)	-	-	-		-	-	S*	S*	S*	Cruise control	Eoldable key	- c	- - c	S c	S	S	S	-		
	Smart Cruise Control with Stop & Go (SCC with S&G) Lane Following Assist (LFA)	-	-	-	-	-	-	S	S	S		Foldable key Smart key with push button start	- S	- S	S S	S -	S - S	-	- S	- S	S
	Smart Cruise Control with Stop & Go (SCC with S&G)	-	-	-	-	-	-				Cruise control	Foldable key Smart key with push button start Electrically adjustable	- S -				-	S S S	s S	S S	S S
	Smart Cruise Control with Stop & Go (SCC with S&G) Lane Following Assist (LFA) High Beam Assist (HBA)	-		-	-	-	-	S S	S S	S S	Cruise control	Smart key with push button start Electrically adjustable Electric folding	- S - -	S -	S -	S - S	- S	- S	S	S	-
	Smart Cruise Control with Stop & Go (SCC with S&G) Lane Following Assist (LFA) High Beam Assist (HBA) Leading Vehicle Departure Alert (LVDA) Rear Cross - Traffic Collision Warning (RCCW) Rear Cross - Traffic Collision		-	-	-	-	-	S S S	S S S	S S S	Cruise control  Keyless entry  Outside mirror	Smart key with push button start Electrically adjustable Electric folding Auto fold	-	S - S	S - S	S - S S S S	- S S S	- S S S	S S	S S	S S
	Smart Cruise Control with Stop & Go (SCC with S&G) Lane Following Assist (LFA) High Beam Assist (HBA) Leading Vehicle Departure Alert (LVDA) Rear Cross - Traffic Collision Warning (RCCW) Rear Cross - Traffic Collision - Avoidance Assist (RCCA)	-	-	-	-	-	-	S S S S	S S S S	S S S S	Cruise control  Keyless entry  Outside mirror  Front console armres	Smart key with push button start Electrically adjustable Electric folding Auto fold st with storage	- - - - S	S - S - S	S - S	S - S S S S S	- S S	- S S S	S S S	S S S	S S S
	Smart Cruise Control with Stop & Go (SCC with S&G) Lane Following Assist (LFA) High Beam Assist (HBA) Leading Vehicle Departure Alert (LVDA) Rear Cross - Traffic Collision Warning (RCCW) Rear Cross - Traffic Collision - Avoidance Assist (RCCA) Surround view monitor (SVM)	-			-	-	-	\$ \$ \$ \$	S S S S	\$ \$ \$ \$ \$	Cruise control  Keyless entry  Outside mirror  Front console armres Remote engine start	Smark key with push button start Electrically adjustable Electric folding Auto fold t with storage with smark key	- - - - S	S - S - S S	S - S - S -	S - S S S -	S S S S S	- S S S S S S	\$ \$ \$ \$ \$	S S S S	\$ \$ \$ \$ \$
Exterior	Smart Cruise Control with Stop & Go (SCC with S&G) Lane Following Assist (LFA) High Beam Assist (HBA) Leading Vehicle Departure Alert (LVDA) Rear Cross - Traffic Collision Warning (RCCW) Rear Cross - Traffic Collision - Avoidance Assist (RCCA)	-			-		-	S S S S	S S S S	S S S S	Cruise control Keyless entry Outside mirror Front console armres Remote engine start Rear centre armrest v	Smart key with push button start Electrically adjustable Electric folding Auto fold t with storage with smart key with cup holders	- - - - S	S - S - S	S - S	S - S S S S S	- S S S	- S S S	S S S	S S S	S S S
Exterior	Smart Cruise Control with Stop & Go (SCC with S&G) Lane Following Assist (LFA) High Beam Assist (HBA) Leading Vehicle Departure Alert (LVDA) Rear Cross - Traffic Collision Warning (RCCW) Rear Cross - Traffic Collision - Avoidance Assist (RCCA) Surround view monitor (SVM) Blind-spot view monitor (BVM) R16 (D=405.6 mm) Steel wheel with wheel cover	- - - - S	- - - - - - - - - - - - -	-	-		-	\$ \$ \$ \$	S S S S	\$ \$ \$ \$ \$	Cruise control  Keyless entry  Outside mirror  Front console armres Remote engine start	Smart key with push button start Electrically adjustable Electric folding Auto fold t with storage with smart key with cup holders	- - - S - S	S - S - S	S - S - S - S	S S S S S S S S S S S S S S S S S S S	- S S S S S S S S	- S S S S S S S S	\$ \$ \$ \$ \$ \$	\$ \$ \$ \$ \$	\$ \$ \$ \$ \$ \$
	Smart Cruise Control with Stop & Go (SCC with S&G) Lane Following Assist (LFA) High Beam Assist (HBA) Leading Vehicle Departure Alert (LVDA) Rear Cross - Traffic Collision Warning (RCCW) Rear Cross - Traffic Collision - Avoidance Assist (RCCA) Surround view monitor (SVM) Blind-spot view monitor (BVM) R16 (D=405.6 mm) Steel wheel with wheel cover R16 (D=405.6 mm) Dual tone styled steel wheel	- - - - S	- - - - - - - - - -	-	-	-	-	\$ \$ \$ \$	\$ \$ \$ \$ \$ \$ \$ \$ \$ \$ \$ \$ \$ \$ \$ \$ \$ \$ \$	\$ \$ \$ \$ \$ \$ \$ \$ \$ \$ \$ \$ \$ \$ \$ \$ \$ \$ \$	Cruise control Keyless entry  Outside mirror  Front console armres Remote engine start Rear centre armrest v Electric tailgate relea	Smart key with push button start Electrically adjustable Electric folding Auto fold t with storage with smart key with smart key see	S S S S S S S	S - S - S S S S	S - S - S S S S	S S S S S S S S S S S S S S S S S S S	- S S S S S S S S S S S S S S S S S S S	- S S S S S S S S S S S S S S S S S S S	\$ \$ \$ \$ \$ \$ \$ \$ \$ \$ \$ \$ \$ \$ \$ \$ \$ \$ \$	\$ \$ \$ \$ \$ \$ \$ \$ \$ \$ \$ \$ \$ \$ \$ \$ \$ \$ \$	\$ \$ \$ \$ \$ \$ \$ \$ \$ \$ \$ \$ \$ \$ \$ \$ \$ \$ \$
	Smart Cruise Control with Stop & Go (SCC with S&G) Lane Following Assist (LFA) High Beam Assist (HBA) Leading Vehicle Departure Alert (LVDA) Rear Cross - Traffic Collision Warning (RCCW) Rear Cross - Traffic Collision - Avoidance Assist (RCCA) Surround view monitor (SVM) Blind-spot view monitor (BVM)  R16 (D=405.6 mm) Steel wheel with wheel cover R16 (D=405.6 mm) Dual tone styled steel wheel R17 (D=436.6 mm) Black alloys	- - - S -		-	-	- - - - - - - S	-	\$ \$ \$ \$ \$ \$ \$ \$ \$ \$ \$ \$ \$ \$ \$ \$ \$ \$ \$	\$ \$ \$ \$ \$ \$ \$ \$ \$ \$ \$ \$ \$ \$ \$ \$ \$ \$ \$	\$ \$ \$ \$ \$ \$ \$ \$ \$ \$ \$ \$ \$ \$ \$ \$ \$ \$ \$	Cruise control Keyless entry  Outside mirror  Front console armres Remote engine start Rear centre armrest Electric tailgate relea Rear AC vent USB charger (C-type)	Smark key with push button start Electrically adjustable Electric folding Auto fold ts with storage with smart key with cup holders see	S S S S S S S S	S - S - S S S S S	S - S S S S S S	S S S S S S S S S S S S S S S S S S S	- S S S S S S S S S S S S S S S S S S S	- S S S S S S S S S S S S S S S S S S S	S S S S S S S S S S	\$ \$ \$ \$ \$ \$ \$ \$ \$ \$ \$ \$ \$ \$ \$ \$ \$ \$ \$	\$ \$ \$ \$ \$ \$ \$ \$ \$ \$ \$ \$ \$ \$ \$ \$ \$ \$ \$
Wheels	Smart Cruise Control with Stop & Go (SCC with S&G) Lane Following Assist (LFA) High Beam Assist (HBA) Leading Vehicle Departure Alert (LVDA) Rear Cross - Traffic Collision Warning (RCCW) Rear Cross - Traffic Collision - Avoidance Assist (RCCA) Surround view monitor (SVM) Blind-spot view monitor (BVM) R16 (D=405.6 mm) Steel Wheel with wheel cover R16 (D=405.6 mm) Dual tone styled steel wheel R17 (D=436.6 mm) Black alloys R17 (D=436.6 mm) Diamond cut alloys	- - - - S	-	- S -	- - - S	- - - - - - - S	- - - - - - - S	\$ \$ \$ \$ \$ \$ \$ \$ \$ \$ \$ \$ \$ \$ \$ \$ \$ \$ \$	\$ \$ \$ \$ \$ \$ \$ \$ \$ \$ \$ \$ \$ \$ \$ \$ \$ \$ \$	\$ \$ \$ \$ \$ \$ \$ \$ \$ \$ \$ \$ \$ \$ \$ \$ \$ \$ \$	Cruise control Keyless entry  Outside mirror Front console armres Remote engine start Rear centre armrest v Electric tailgate relea Rear AC vent USB charger (C-type)	Smart key with push button start Electrically adjustable Electric folding Auto fold tt with storage with smart key with cup holders sse  Front Rear (x2)	S S S S S S S	S - S - S S S S	S - S - S S S S S S S	S S S S S S S S S S S S S S S S S S S	- S S S S S S S S S S S S S S S S S S S	- S S S S S S S S S S S S S S S S S S S	S S S S S S S S S S S S S S S S S S S	\$ \$ \$ \$ \$ \$ \$ \$ \$ \$ \$ \$ \$ \$ \$ \$ \$ \$ \$	\$ \$ \$ \$ \$ \$ \$ \$ \$ \$ \$ \$ \$ \$ \$ \$ \$ \$ \$
Wheels Front & rear	Smart Cruise Control with Stop & Go (SCC with S&G) Lane Following Assist (LFA) High Beam Assist (HBA) Leading Vehicle Departure Alert (LVDA) Rear Cross - Traffic Collision Warning (RCCW) Rear Cross - Traffic Collision - Avoidance Assist (RCCA) Surround view monitor (SVM) Blind-spot view monitor (BVM)  R16 (D=405.6 mm) Steel wheel with wheel cover R16 (D=405.6 mm) Dual tone styled steel wheel R17 (D=436.6 mm) Black alloys	- - - S -	S S S	-	-	- - - - - - - S	-	\$ \$ \$ \$ \$ \$ \$ \$ \$ \$ \$ \$ \$ \$ \$ \$ \$ \$ \$	\$ \$ \$ \$ \$ \$ \$ \$ \$ \$ \$ \$ \$ \$ \$ \$ \$ \$ \$	S S S S S S S S S S S S S S S S S S S	Cruise control Keyless entry  Outside mirror  Front console armres Remote engine start Rear centre armrest Electric tailgate relea Rear AC vent USB charger (C-type)	Smart key with push button start Electrically adjustable Electric folding Auto fold tt with storage with smart key with cup holders sse  Front Rear (x2)	S S S S S S S S	S - S - S S S S S	S - S S S S S S	S S S S S S S S S S S S S S S S S S S	- S S S S S S S S S S S S S S S S S S S	- S S S S S S S S S S S S S S S S S S S	S S S S S S S S S S	\$ \$ \$ \$ \$ \$ \$ \$ \$ \$ \$ \$ \$ \$ \$ \$ \$ \$ \$	\$ \$ \$ \$ \$ \$ \$ \$ \$ \$ \$ \$ \$ \$ \$ \$ \$ \$ \$
Wheels Front & rear skid plate Lightening arch	Smart Cruise Control with Stop & Go (SCC with S&G) Lane Following Assist (LFA) High Beam Assist (HBA) Leading Vehicle Departure Alert (LVDA) Rear Cross - Traffic Collision Warning (RCCW) Rear Cross - Traffic Collision - Avoidance Assist (RCCA) Surround view monitor (SVM) Blind-spot view monitor (SVM) RI6 (D=405.6 mm) Steel wheel with wheel cover RI6 (D=405.6 mm) Dial tone styled steel wheel RI7 (D=436.6 mm) Black alloys RI7 (D=436.6 mm) Dialmond cut alloys Silver Painted black Silver	- - - - S - - - S	- - - S	- S -	- - - S	- - - - - - S	- - - - - - - S	\$ \$ \$ \$ \$ \$ \$ \$ \$ \$ \$ \$ \$ \$ \$ \$ \$ \$ \$	\$ \$ \$ \$ \$ \$ \$ \$ \$ \$ \$ \$ \$ \$ \$ \$ \$ \$ \$	S S S S S S S S S S S S S S S S S S S	Cruise control Keyless entry  Outside mirror Front console armres Remote engine start Rear centre armrest v Electric tailgate relea Rear AC vent USB charger (C-type) Power outlet Rear wiper and wash Motor driven power steering	Smart key with push button start Electrically adjustable Electric folding Auto fold t with storage with smart key with cup holders se  Front Rear (x2) er	- - - - - - - - - - - - - - - - - - -	S - S - S S S S S - S	S - S S S S S S S S S S	S S S S S S S S S S S S S S S S S S S	- S S S S S S S S S S S S S S S S S S S	- S S S S S S S S S S S S S S S S S S S	\$ \$ \$ \$ \$ \$ \$ \$ \$ \$ \$ \$ \$ \$ \$ \$ \$ \$ \$	S S S S S S S S S S S S S S S S S S S	\$ \$ \$ \$ \$ \$ \$ \$ \$ \$ \$ \$ \$ \$ \$ \$ \$ \$ \$
Wheels Front & rear skid plate Lightening arch	Smart Cruise Control with Stop & Go (SCC with S&G) Lane Following Assist (LFA) High Beam Assist (HBA) Leading Vehicle Departure Alert (LVDA) Rear Cross - Traffic Collision Rear Cross - Traffic Collision - Avoidance Assist (RCCA) Surround view monitor (SVM) Blind-spot view monitor (SVM) Blind-spot view monitor (BVM) R16 (D=405.6 mm) Steel wheel with wheel cover R16 (D=405.6 mm) Dual tone styled steel wheel R17 (D=436.6 mm) Dlamond cut alloys R17 (D=436.6 mm) Dlamond cut alloys Silver Painted black Silver	S S - S - S S	- - - S - S	- S - - S - S	- - - - S - S	- - - - - - S	- - - - - - - S S	S S S S S S S S S S S S S S S S S S S	S S S S S S S S S S S S S S S S S S S	S S S S S S S S S S S S S S S S S S S	Cruise control Keyless entry  Outside mirror  Front console armres Remote engine start Rear centre armest Electric tailgate relea Rear AC vent USB charger (C-type; Power outlet Rear wiper and wash Motor driven	Smark key with push button start Electrically adjustable Electric folding Auto fold st with storage with smark key with cup holders se  Front Rear (x2)  er Tilt function Telescopic function	- - - - - - - - - - - - - - - - - - -	S - S S S S S S S S S S S S S S S S S S	S - S S S S S S S S S S S S S S S S S S	S S S S S S S S S S S S S S S S S S S	- S S S S S S S S S S S S S S S S S S S	- S S S S S S S S S S S S S S S S S S S	\$ \$ \$ \$ \$ \$ \$ \$ \$ \$ \$ \$ \$ \$ \$ \$ \$ \$ \$	S S S S S S S S S S S S S S S S S S S	\$ \$ \$ \$ \$ \$ \$ \$ \$ \$ \$ \$ \$ \$ \$ \$ \$ \$ \$
Wheels Front & rear skid plate Lightening arch	Smart Cruise Control with Stop & Go (SCC with S&G) Lane Following Assist (LFA) High Beam Assist (HBA) Leading Vehicle Departure Alert (LVDA) Rear Cross - Traffic Collision Warning (RCCW) Rear Cross - Traffic Collision Warning (RCCW) - Avoidance Assist (RCCA) Surround view monitor (SVM) Slind-spot view monitor (SVM) Ref (D=405.6 mm) Steel wheel with wheel cover Ref (D=405.6 mm) Dual tone styled steel wheel RIT (D=436.6 mm) Dlanch alloys RIT (D=436.6 mm) Dlanch alloys RIT (D=436.6 mm) Dlanch cut alloys Silver Painted black Silver Painted black Leadlamps Quad beam LED headlamp	S S S	- - S - S	- S - - S - S	- - - - S - - S	S S S S S	S S S S S	S S S S S S S S S S S S S S S S S S S	S S S S S S S S S S S S S S S S S S S	S S S S S S S S S S S S S S S S S S S	Cruise control Keyless entry  Outside mirror Front console armres Remote engine start Rear centre armrest v Electric tailgate relea Rear AC vent USB charger (C-type) Power outlet Rear wiper and wash Motor driven power steering	Smark key with push button start Electrically adjustable Electric folding Auto fold t with smark key with cup holders sse  Front Rear (x2) er  Tilt function Telescopic function  Front Front	- - - - - - - - - - - - - - - - - - -	S - S S S S S S S S S S S S S S S S S S	S - S S S S S S S S S S S S S S S S S S	S S S S S S S S S S S S S S S S S S S	- S S S S S S S S S S S S S S S S S S S	- S S S S S S S S S S S S S S S S S S S	S S S S S S S S S S S S S S S S S S S	S S S S S S S S S S S S S S S S S S S	\$ \$ \$ \$ \$ \$ \$ \$ \$ \$ \$ \$ \$ \$ \$ \$ \$ \$ \$
Wheels Front & rear skid plate Lightening arch	Smart Cruise Control with Stop & Go (SCC with S&G) Lane Following Assist (LFA) High Beam Assist (HBA) Leading Vehicle Departure Alert (LVDA) Rear Cross - Traffic Collision Rear Cross - Traffic Collision Warning (RCCW) Rear Cross - Traffic Collision - Avoidance Assist (RCCA) Surround view monitor (SVM) Billind-spot view monitor (SVM) Billind-spot view monitor (BVM) R16 (D=405.6 mm) Steel wheel with wheel cover R16 (D=405.6 mm) Dial tone styled steel wheel R17 (D=436.6 mm) Diamond cut alloys Silver Painted black Silver Painted black Headlamps   Quad beam LED headlamp   Projector headlamps	S S S S S S S S S S S S S S S	- - S - S - - S	- S - S - S - S	- - - S - S - S - S	S S S S S S	- - - - - - - S S	S S S S S S S S S S S S S S S S S S S	S S S S S S S S S S S S S S S S S S S	S S S S S S S S S S S S S S S S S S S	Cruise control Keyless entry  Outside mirror  Front console armres Remote engine start Rear centre armrest Electric tailgate relea Rear AC vent USB Charger (C-type) Power outlet Rear wiper and wash Motor driven power steering Luggage lamp Power windows	Smark key with push button start Electrically adjustable Electric folding Auto fold st with storage with smark key with cup holders se  Front Rear (x2)  er Tilt function Telescopic function	- - - - - - - - - - - - - - - - - - -	S - S S S S S S S S S S S S S S S S S S	S S S S S S S S S S S S S S S S	S S S S S S S S S S S S S S S S S S S	- S S S S S S S S S S S S S S S S S S S	- S S S S S S S S S S S S S S S S S S S	\$ \$ \$ \$ \$ \$ \$ \$ \$ \$ \$ \$ \$ \$ \$ \$ \$ \$ \$	S S S S S S S S S S S S S S S S S S S	\$ \$ \$ \$ \$ \$ \$ \$ \$ \$ \$ \$ \$ \$ \$ \$ \$ \$ \$
Wheels Front & rear skid plate Lightening arch	Smart Cruise Control with Stop & Go (SCC with S&G) Lane Following Assist (LFA) High Beam Assist (HBA) Leading Vehicle Departure Alert (LVDA) Rear Cross - Traffic Collision Rear Cross - Traffic Collision - Avoidance Assist (RCCA) Surround view monitor (SVM) Blind-spot view monitor (SVM) Blind-spot view monitor (BVM) R16 (D=405.6 mm) Steel wheel with wheel cover R17 (D=436.6 mm) Dlad tone styled steel wheel R17 (D=436.6 mm) Dlamond cut alloys R17 (D=436.6 mm) Dlamond cut alloys Silver Painted black Silver Painted black Headlamps  Quad beam LED headlamp Projector headlamps LED positioning lamp	S S S	- - S - S	- S - S - S - S S	- - - S - S - S - S	S S S S	S S S S S	S S S S S S S S S S S S S S S S S S S	S S S S S S S S S S S S S S S S S S S	S S S S S S S S S S S S S S S S S S S	Cruise control Keyless entry  Outside mirror  Front console armres Remote engine start Rear centre armrest Electric tailgate relea Rear AC vent USB charger (C-type; Power outlet Rear wiper and wash Motor driven power steering Luggage lamp Power windows Idle stop & go (ISG)	Smark key with push button start Electrically adjustable Electric folding Auto fold st with storage with smart key with cup holders see  Front Rear (x2)  er Tilt function Telescopic function Front Rear	- - - - - - - - - - - - - - - - - - -	S - S S S S S S S S S S S S S S S S S S	S S S S S S S S S S S S S S S S	S S S S S S S S S S S S S S S S S S S	- S S S S S S S S S S S S S S S S S S S	- S S S S S S S S S S S S S S S S S S S	S S S S S S S S S S S S S S S S S S S	S S S S S S S S S S S S S S S S S S S	\$ \$ \$ \$ \$ \$ \$ \$ \$ \$ \$ \$ \$ \$ \$ \$ \$ \$ \$
Wheels  Front & rear skid plate Lightening arch C-pillar	Smart Cruise Control with Stop & Go (SCC with S&G) Lane Following Assist (LFA) High Beam Assist (HBA) Leading Vehicle Departure Alert (LVDA) Rear Cross - Traffic Collision Rear Cross - Traffic Collision Warning (RCCW) Rear Cross - Traffic Collision - Avoidance Assist (RCCA) Surround view monitor (SVM) Billind-spot view monitor (SVM) Billind-spot view monitor (BVM) R16 (D=405.6 mm) Steel wheel with wheel cover R16 (D=405.6 mm) Dial tone styled steel wheel R17 (D=436.6 mm) Diamond cut alloys Silver Painted black Silver Painted black Headlamps   Quad beam LED headlamp   Projector headlamps		- - S - S - - S	- S - S - S - S	- - - S - S - S - S	S S S S S S	S S S S S	S S S S S S S S S S S S S S S S S S S	S S S S S S S S S S S S S S S S S S S	S S S S S S S S S S S S S S S S S S S	Cruise control Keyless entry  Outside mirror  Front console armres Remote engine start Rear centre armrest Electric tailgate relea Rear AC vent USB Charger (C-type) Power outlet Rear wiper and wash Motor driven power steering Luggage lamp Power windows	Smark key with push button start Electrically adjustable Electric folding Auto fold st with storage with smart key with cup holders see  Front Rear (x2)  er Tilt function Telescopic function Front Rear	- - - - - - - - - - - - - - - - - - -	S - S S S S S S S S S S S S S S S S S S	S S S S S S S S S S S S S S S S	S S S S S S S S S S S S S S S S S S S	- S S S S S S S S S S S S S S S S S S S	- S S S S S S S S S S S S S S S S S S S	\$ \$ \$ \$ \$ \$ \$ \$ \$ \$ \$ \$ \$ \$ \$ \$ \$ \$ \$	S S S S S S S S S S S S S S S S S S S	\$ \$ \$ \$ \$ \$ \$ \$ \$ \$ \$ \$ \$ \$ \$ \$ \$ \$ \$
Exterior  Wheels  Front & rear skid plate Lightening arch C-pillar	Smart Cruise Control with Stop & Go (SCC with S&G) Lane Following Assist (LFA) High Beam Assist (HBA) Leading Vehicle Departure Alert (LVDA) Rear Cross - Traffic Collision - Avoidance Assist (RCCA) Surround view monitor (SVM) Blind-spot view monitor (SVM) Rf6 (D=405.6 mm) Steel wheel with wheel cover Rf6 (D=405.6 mm) Dual tone styled steel wheel RT7 (D=436.6 mm) Diack alloys Silver Painted black Silver Painted black LED positioning lamp LED positioning lamp Horizon LED positioning lamp Horizon LED positioning lamp Horizon LED positioning lamp LED bigh mounted stop lamp (HMSL) LED tail lamps		- - - S - - - - S - - - - S	- S S - S S S S S S S	S S S S S S S S S	S S		S S S S S S S S S S S S S S S S S S S	S S S S S S S S S S S S S S S S S S S	S S S S S S S S S S S S S S S S S S S	Cruise control Keyless entry  Outside mirror  Front console armres Remote engine start Rear centre armrest Electric tailgate relea Rear AC vent  USB charger (C-type) Power outlet Rear wiper and wash Motor driven power steering Luggage lamp Power windows Idle stop & go (ISG) Passenger vanity mir Map lamps Room lamp	Smark key with push button start Electrically adjustable Electric folding Auto fold ts with storage with smart key with cup holders see  Front Rear (x2) er Tilt function Telescopic function Front Rear	- - - - - - - - - - - - - - - - - - -	S - S S S S S S S S S S S S S S S S S S	S - S S S S S S S S S S S S S S S S S S	S	- S S S S S S S S S S S S S S S S S S S	- S S S S S S S S S S S S S S S S S S S	S S S S S S S S S S S S S S S S S S S	S S S S S S S S S S S S S S S S S S S	S S S S S S S S S S S S S S S S S S S
Wheels  Front & rear skid plate Lightening arch C-pillar	Smart Cruise Control with Stop & Go (SCC with S&G) Lane Following Assist (LFA) High Beam Assist (HBA) Leading Vehicle Departure Alert (LVDA) Rear Cross - Traffic Collision Rear Cross - Traffic Collision - Avoidance Assist (RCCA) Surround view monitor (SVM) Blind-spot view monitor (SVM) Blind-spot view monitor (BVM) R16 (D=405.6 mm) Steel wheel with wheel cover R16 (D=405.6 mm) Dial tone styled steel wheel R17 (D=436.6 mm) Dial tone styled steel wheel R17 (D=436.6 mm) Dial tone styled steel wheel R17 (D=436.6 mm) Diamond cut alloys Silver Painted black Silver Painted black Headlamps Projector headlamp Projector headlamps LED positioning lamp Horizon LED positioning lamp B DRLs LED high mounted stop lamp (HMSL)		- - - - - - - - - - - - - - - - - - -	- S - S - S - S S S	S S S - S S S	S S S S S S S	S S	S S S S S S S S S S S S S S S S S S S	\$ \$ \$ \$ \$ \$ \$ \$ \$ \$ \$ \$ \$ \$ \$ \$ \$ \$ \$	S S S S S S S S S S S S S S S S S S S	Cruise control Keyless entry  Outside mirror  Front console armres Remote engine start Rear centre armrest Electric tailgate relea Rear AC vent USB charger (C-type) Power outlet Rear wiper and wash Motor driven power steering Luggage lamp Power windows Idle stop & go (ISG) Passenger vanity mir Map lamps	Smark key with push button start Electrically adjustable Electric folding Auto fold ts with storage with smart key with cup holders see  Front Rear (x2) er Tilt function Telescopic function Front Rear	S S S S S S S S S S S S S S S	S - S S S S S S S S S S S S S S S S S S	S - S S S S S S S S S S S S S S S S S S	S - S S S S S S S S S S S S S S S S S S	- S S S S S S S S S S S S S S S S S S S	- S S S S S S S S S S S S S S S S S S S	S S S S S S S S S S S S S S S S S S S	\$ \$ \$ \$ \$ \$ \$ \$ \$ \$ \$ \$ \$ \$ \$ \$ \$ \$ \$	\$ \$ \$ \$ \$ \$ \$ \$ \$ \$ \$ \$ \$ \$ \$ \$ \$ \$ \$

O) ght	Variant		E	EX	s	S(O)	S(O) Knight	sx	SX Tech	SX(O)	SX(O) Knight
	Infotainment and co										
	Infotainment system	20.32 cm (8.0") touchscreen infotainment system	-	S	S	S	S	-	-	-	-
		26.03 cm (10.25") HD audio video navigation system	-	-	-	-	-	S	S	S	S
		8 speaker system with							S	S	S
	front central speaker	& sub-woofer									3
	Smartphone connectivity	Android Auto & Apple CarPlay	-	S	S	S	S	S	S	S	S
	Bluetooth connectivit	ty	-	S	S	S	S	S	S	S	S
	JioSaavan music stre	aming	-	-	-	-	-	S	S	S	S
	Digital cluster	Digital cluster with color TFT MID	S	S	S	S	S	S	S	-	-
	Digital cluster	26.03 cm (10.25") Multi display digital cluster	-	-	-	-	-	-	-	S	S
	Front & rear speakers		-	S	S	S	S	S	S	S	S
	Front tweeters		-	S	S	S	S	S	S	S	S
	Hyundai Bluelink (Cor	nnected car technology)	-	-	-	-	-	S	S	S	S
	Voice recognition**		-	S	S	S	S	S	S	S	S
	Steering wheel with a	udio & bluetooth controls	- S S S S S S S								
	Over-the-air (OTA) up	odates for map and infotainment	-	-	-	-	-	S	S	S	S
	Home to car (H2C) wi	ith Alexa"	-	-	-	-	-	S	S	S	S

<sup>^</sup> Leatherette

\*\* Works with compatible smartphones only

# Alexa Amazon Echo is not a standard car accessory and customer needs to purchase from third party
Disclaimer: SX Tech, SX(O) & SX(O)Knight with AT/DCT/IVT will have smart cruise control

with stop & go instead of cruise control.

MT (Manual transmission) | AT (Automatic transmission)

IVT (Intelligent variable transmission) | DCT (Dual-clutch transmission)

### **Technical specifications**

Items	1.5l MPi petrol	1.5l U2 CRDi diesel	1.5l Turbo GDi petrol								
Dimensions											
Overall length (mm)	4 330										
Overall width (mm)	1790										
Overall height (mm)	1635^^										
Wheelbase (mm)	2 610										
Fuel tank capacity (I)		50									
Engine											
Configuration	4 cylinders, 16 valves	4 cylinders, 16 valves	4 cylinders, 16 valves								
Cam type	DOHC	DOHC	DOHC								
Displacement (cm³)	1 497	1 493	1 482								
Max. power	84.4 kW (115 PS) @ 6 300 r/min	85 kW (116 PS) @ 4 000 r/min	117.5 kW (160 PS) @ 5 500 r/min								
Max. torque	143.8 Nm (14.7 kgm) @ 4 500 r/min	250 Nm (25.5 kgm) @ 1 500-2 750 r/min	253 Nm (25.8 kgm) @ 1 500~3 500 r/min								
Transmission											
Туре	6-speed manual & Intelligent variable transmission (IVT)	6-speed manual & 6-speed automatic	7-speed DCT								
Suspension											
Front	McPherson strut with coil spring										
Rear	Coupled torsion beam axle										
Brakes											
Front	Disc										
Rear		Disc									
Tyre											
	205 / 65 R16 (D=405.6 mm) steel wheel with wheel cover (E,EX)										
Size	205 / 65 R16 (D=405.6 mm) styled wheel (S)										
	215 / 60 R17 (D=436.6 mm) alloy (S(O), SX, SX Tech, SX(O), S(O)Knight, SX(O)Knight										
Spare wheel	205 / 65 R16 (D=405.6 mm) steel (all trims)										

### **Dimensions**





unit:mm

<sup>\*</sup> IVT/AT/DCT only

# A Hyundai for every occasion.

Whether it's city roads, mountain drives, or outdoor adventures, Hyundai offers something that suits your style.

### Hatchback



Grand i10 NIOS. More to life.



i20. Born magnetic.



i20 N Line. It's time to play.

### Sedan



AURA. Feel the pride.



VERNA. Futuristic. Ferocious.

### Electric



IONIQ 5. Power your world.

### SUV



EXTER.
Think SUV. Think EXTER.



VENUE. Live the Lit life.



VENUE N Line. It's time to play.



CRETA. Undisputed. Ultimate.



CRETA N Line. Live unleashed.



ALCAZAR. Intelligent. Versatile. Intense.



TUCSON. Next drives Now.

# A Hyundai for every Indian.

There's more to Hyundai than the quality of driving comfort. Hyundai offers a host of experiences and features, offering something for everyone.

### Here's a look at more reasons to pick Hyundai.

### Enhanced Safety ————



6 Airbags, seatbelt reminder and 3-point seatbelt standard All cars. All variants.



ADAS with upto 21 features\*
\*IONIQ 5, TUCSON, VERNA, ALCAZAR, CRETA N Line VENUE N Line and VENUE

Diverse choices



of transmission: MT, AMT, AT, IVT and DCT

Wide choice



Multiple fuel options
Petrol, Diesel, CNG and Electric



Wide range of SUVs
\*EXTER, VENUE, VENUE N Line,
CRETA, CRETA N Line, ALCAZAR,
TUCSON and IONIQ 5

### Peace of mind ——————



1 381 Sales points



1565 Service touch points

### Advanced technology ————



60+ connected features



Home to car with Alexa

### Future ready

**Hyundai** Cl!cktoBu End-to-end online buying experience



Multiple mobility solutions: Personal, Subscription, Leasing




MyHyundai app for additional benefits and experiences.

\*T&C apply.

### Humanity joins hands with technology to achieve Progress for Humanity.

Hyundai Motor India Limited has installed an iconic "Namaste" installation near the IGI airport in New Delhi. This 32-feet tall installation makes for an inspiring spectacle. It underlines the fact that human values need to go hand in hand with technological advancements to make Progress for Humanity a reality. A universal greeting, Namaste symbolizes respect, humility, harmony, and accord. The robotic hand symbolizes futuristic innovations to enrich our consumers' lives. The human hand in the wheel represents the integral role of humanity. The "Namaste" installation is a true testament of Hyundai's commitment to India and its global vision "Progress for Humanity".





Dealer's Name & Address

### Peace of mind













**Hyundai** Cl!cktoBuy

Some of the features, specifications and equipment illustrated or described in this leaflet may not be provided as standard equipment and may be available at an extra cost. This leaflet and car shown here is for creative representation and awareness purposes only and the depictions are for illustrative purposes. Size and colour may appear to vary due to lighting and position effects. The black shade on glasses are due to lighting effect. • Hyundai Motor India reserves the right to change specifications, schemes and equipment without prior notice. • Functionality of BlueLink and other features are dependent upon various factors including adequate power supply and an uninterrupted network connectivity. Extended Warranty and Shield of Trust Packages are on payable basis. Functionality and deployment of airbags depends upon multiple factors, please refer owners' manual to know more. Apple CarPlay/Android Auto functions only in select Hyundai car(s) and depends upon your device compatibility and software. For warranty related details please refer Owners' Manual. • Hyundai SmartSense, the Advanced Driver Assistance System is not a substitute for safe and attentive driving. Its effectiveness depends on various factors. • Availability of Hyundai SmartSense Features may differ by variants. \* Hyundai Motor India recommends you to avoid using backcovers for mobiles while charging your phone on the wireless charger • The colour plates shown may vary slightly from the actual colours due to the limitations of the printing process. Please consult your dealer for full information and availability on colours and trim. • Applicable on select variants only. The Music streaming service functionality may vary based on network connectivity /content provider platform functionality. For more details on JioSaavn, refer T&C and Privacy Policy on - https://www.jiosaavn.com/corporate/terms/. For more details, consult the nearest authorised dealer. \*Terms & conditions apply.

For more details, please consult your Hyundai dealer.

### Hyundai Motor India Ltd.

Plot C-11, City Centre, Sector-29, Gurugram (Haryana) - 122 001 Visit us at www.hyundai.co.in or call us at 1800-11-4645 (Toll Free) 098-7356-4645.