



THE TOUGH URBAN

It's sporty. It's tough. Tough enough to take on the urban chaos. The busy roads. The narrow lanes. In the concrete jungle, it's a species that doesn't bow down to these elements. But moves through them. Quickly. Easily. With a design that's perfect to take on the rugged terrains of this habitat. It's the Tough Urban Ignis. Compact Urban SUV.

IT'S TOUGH. IT'S SPORTY.

Spotting the Ignis in the chaos is quite easy. With an Imposing Chrome Grille and Sturdy Front Skid Plate, it makes its presence felt in every corner, leaving those who glance upon it in awe. Get ready for attention as you zip through the streets.

2

IGNIS


STANDS HIGH. LOOKS TOUGH.

The Ignis has a Striking Rear Spoiler and a Sturdy Rear Skid Plate, which makes for a wider and tough look. The high SUV like stance makes the Ignis easy to get in and out off. Moreover, its higher seating gives you better visibility. It's a car that looks tough and is easy to manoeuvre through any road.

*Application features and displays may vary depending on different operating systems or Smartphone devices being used.

SPACIOUS AND COMFORTABLE

1 It's a tough world out there. But thankfully the story is different inside the Ignis. The spacious cabin and comfortable interiors will keep you calm, no matter what's outside.





| Туре | 5 MT / AMT |
|-------------------------|-----------------|
| ENGINE | |
| Туре | VVT |
| Displacement (cc) | 1197 |
| Number of Cylinders | 4 |
| Max Power (kW@rpm) | 61@6000 |
| Max Torque (Nm@rpm) | 113@4200 |
| Emission Type | BS VI |
| DRIVE PERFORMANCE | |
| Front Brakes | Disc |
| Rear Brakes | Drum |
| Front Suspension | McPherson Strut |
| Rear Suspension | Torsion Beam |
| Power Steering Type | Electrical |
| Turning Radius | 4.7 m |
| Tyre Size | 175/65R 15 |
| Kerb Weight (kg) | 840 - 865 |
| EFFICIENCY | |
| Fuel Efficiency (km/l)# | 20.89 |

**Width with body kit.

*Fuel efficiency as certified by test agency under rule 115 of CMVR 1989. **VDA Method.

| | FEATURE LIST | | | |
|---|----------------------------|----------------------------------|-----------------------|---|
| | Sigma | Delta | Zeta | Alpha |
| FUEL TYPE | Petrol | Petrol | Petrol | Petrol |
| TRANSMI SSION | МТ | MT/AMT | MT/AMT | MT/AMT |
| EXTERIOR | | | | |
| Body Coloured Door Handles | \checkmark | \checkmark | ✓ | \checkmark |
| Body Coloured ORVMs | \checkmark | \checkmark | \checkmark | \checkmark |
| Furn Signal on ORVM | - | \checkmark | \checkmark | \checkmark |
| Door Sash Black-out | - | \checkmark | \checkmark | \checkmark |
| Fender Arch Moulding | - | \checkmark | \checkmark | \checkmark |
| Side Sill Moulding | - | \checkmark | \checkmark | \checkmark |
| Roof Rails | - | √ | √ | ✓ |
| Roof Spoiler | - | \checkmark | \checkmark | \checkmark |
| Wheel Cover | - | \checkmark | _ | — |
| Fog Lamps | - | - | √ | √ |
| Front Grille with Chrome Accents | - | - | √ | √ |
| Alloy Wheels | _ | — | \checkmark | ✓ |
| Puddle Lamp | _ | — | _ | |
| -ED Projector Headlamps Daytime Running Lamps (DRL) | _ | _ | _ | \checkmark |
| | _ | _ | _ | v |
| NTERIOR | , | | | |
| Headlamp Leveller | ✓ | \checkmark | √ | \checkmark |
| Driver & Co-Driver Sun Visor | √ | √ | √ | √ |
| Gear Shift Indicator | ✓ | √ | √ | \checkmark |
| Dual Tone Dashboard Co-Driver Vanity Mirror | | √ √ | √ | |
| Tachometer | _ | \checkmark | ✓ ✓ | \checkmark |
| Chrome Accents on AC Louvers | | v | v | ✓ |
| Meter Accent Lighting | _ | | | ✓ ✓ |
| Antenna | ✓ | ✓ | | ✓ ✓ |
| Steering Mounted Audio & Calling Controls | | \checkmark | \checkmark | ✓ |
| Voice Command System | _ | _ | ✓ | √ |
| Audio Player with AM/FM, CD, USB & Bluetooth | _ | \checkmark | _ | _ |
| Audio Remote Control | _ | \checkmark | - | - |
| Speakers | - | 2 | 4 | 4 |
| Tweeters | - | — | 2 | 2 |
| Navigation System with Live Traffic Update | | _ | ✓ | |
| (Through Smartplay Studio App) | | | v | v |
| 17.78 cm Touchscreen Smartplay Studio | - | - | ✓ | \checkmark |
| Spare Wheel in all variants is steel type. | | | | |
| | | | | |
| COMFORT AND CONVENIENCE | ✓ | ✓ | 1 | / |
| Foot Rest Front Power Windows | | • | ✓ | V |
| Auto Down Driver Power Window | √ √ | √ √ | \checkmark | \checkmark |
| Tilt Steering | ✓ | v √ | ↓ | ✓ ✓ |
| 12 V Accessory Socket | | | | |
| Cup Holder/Bottle Holder | \checkmark | \checkmark | \checkmark | \checkmark |
| Air Conditioner with Heater | v √ | ▼ √ | v √ | ↓ √ |
| Remote Keyless Entry | • _ | v √ | ↓ | ↓ |
| Electrically Adjustable ORVM | _ | | * ./ | ↓ √ |
| Day and Night IRVM | _ | ✓ ✓ | ↓ | ↓ |
| Rear Seat Adjustable Head Restraints | | v | V | V |
| | | | | |
| Rear Seat 60:40 Split | — | √ | \checkmark | ✓ |
| | _ | ✓ ✓ ✓ | \checkmark | |
| Rear Power Windows | _ _ _ _ | √ | \checkmark | ✓ ✓ |
| Rear Power Windows Luggage Lamp | _ _ _ _ _ | ✓ ✓ | √ √ | √ √ √ |
| Rear Power Windows Luggage Lamp Parcel Tray | _ _ _ _ _ _ | ✓ ✓ ✓ | ✓ ✓ ✓ | ✓ ✓ ✓ ✓ |
| Rear Seat 60:40 Split Rear Power Windows Luggage Lamp Parcel Tray Engine Push Start/Stop Button Electrically Folding ORVM | | ✓ ✓ ✓ | ✓ ✓ ✓ ✓ | ✓ ✓ ✓ ✓ ✓ |
| Rear Power Windows Luggage Lamp Parcel Tray Engine Push Start/Stop Button Electrically Folding ORVM | | ✓ ✓ ✓ | ✓ ✓ ✓ ✓ ✓ | ✓ ✓ ✓ ✓ ✓ ✓ ✓ |
| Rear Power Windows Luggage Lamp Parcel Tray Engine Push Start/Stop Button Electrically Folding ORVM Automatic Climate Control | | ✓ ✓ ✓ | ✓ ✓ ✓ ✓ ✓ | |
| Rear Power Windows Luggage Lamp Parcel Tray Engine Push Start/Stop Button Electrically Folding ORVM Automatic Climate Control | | ✓ ✓ ✓ | ✓ ✓ ✓ ✓ ✓ | ✓ ✓ ✓ ✓ ✓ ✓ ✓ ✓ ✓ |
| Rear Power Windows Luggage Lamp Parcel Tray Engine Push Start/Stop Button Electrically Folding ORVM Automatic Climate Control Driver Seat Height Adjuster | | ✓ ✓ ✓ | ✓ ✓ ✓ ✓ ✓ | ✓ ✓ ✓ ✓ ✓ ✓ ✓ ✓ ✓ |
| Rear Power Windows Luggage Lamp Parcel Tray Engine Push Start/Stop Button Electrically Folding ORVM Automatic Climate Control Driver Seat Height Adjuster SAFETY | | | | ✓ ✓ ✓ ✓ ✓ ✓ ✓ ✓ ✓ |
| Rear Power Windows Luggage Lamp Parcel Tray Engine Push Start/Stop Button Electrically Folding ORVM Automatic Climate Control Driver Seat Height Adjuster SAFETY High Speed Warning Alert [^] | | ✓ ✓ ✓ | ✓ ✓ ✓ ✓ ✓ | ✓ ✓ ✓ ✓ ✓ ✓ ✓ ✓ ✓ |
| Rear Power Windows Luggage Lamp Parcel Tray Engine Push Start/Stop Button Electrically Folding ORVM Automatic Climate Control Driver Seat Height Adjuster SAFETY High Speed Warning Alert^ Key Left Reminder | | | | ✓ ✓ ✓ ✓ ✓ ✓ ✓ ✓ ✓ |
| Rear Power Windows Luggage Lamp Parcel Tray Engine Push Start/Stop Button Electrically Folding ORVM Automatic Climate Control Driver Seat Height Adjuster SAFETY High Speed Warning Alert^ Key Left Reminder Headlamp On Reminder | | | | |
| Rear Power Windows Luggage Lamp Parcel Tray Engine Push Start/Stop Button Electrically Folding ORVM Automatic Climate Control Driver Seat Height Adjuster SAFETY High Speed Warning Alert [^] Key Left Reminder Headlamp On Reminder Dvertaking & Turn Indicator | | | | ✓ ✓ ✓ ✓ ✓ ✓ ✓ ✓ ✓ |
| Rear Power Windows Luggage Lamp Parcel Tray Engine Push Start/Stop Button Electrically Folding ORVM Automatic Climate Control Oriver Seat Height Adjuster SAFETY High Speed Warning Alert^ Key Left Reminder Headlamp On Reminder Overtaking & Turn Indicator mmobilizer (Anti-theft Security System) | | | | |
| Rear Power Windows Luggage Lamp Parcel Tray Engine Push Start/Stop Button Electrically Folding ORVM Automatic Climate Control Oriver Seat Height Adjuster SAFETY High Speed Warning Alert [^] Key Left Reminder Headlamp On Reminder Overtaking & Turn Indicator mmobilizer (Anti-theft Security System) Oriver & Co-Driver Seat Belt Reminder | | | | |
| Rear Power Windows Luggage Lamp Parcel Tray Engine Push Start/Stop Button Electrically Folding ORVM Automatic Climate Control Oriver Seat Height Adjuster SAFETY High Speed Warning Alert [^] Key Left Reminder Headlamp On Reminder Overtaking & Turn Indicator mmobilizer (Anti-theft Security System) Oriver & Co-Driver Seat Belt Reminder Front Wiper and Washer | - | | | |
| Rear Power Windows Luggage Lamp Parcel Tray Engine Push Start/Stop Button Electrically Folding ORVM Automatic Climate Control Driver Seat Height Adjuster SAFETY High Speed Warning Alert [^] Key Left Reminder Headlamp On Reminder Dvertaking & Turn Indicator mmobilizer (Anti-theft Security System) Driver & Co-Driver Seat Belt Reminder Front Wiper and Washer Speed Sensing Auto Door Locking | - | | | |
| Rear Power Windows Luggage Lamp Parcel Tray Engine Push Start/Stop Button Electrically Folding ORVM Automatic Climate Control Driver Seat Height Adjuster SAFETY High Speed Warning Alert [^] Key Left Reminder Headlamp On Reminder Dvertaking & Turn Indicator mmobilizer (Anti-theft Security System) Driver & Co-Driver Seat Belt Reminder Front Wiper and Washer Speed Sensing Auto Door Locking High-mount LED Stop Lamp | - | | \checkmark | |
| Rear Power Windows Luggage Lamp Parcel Tray Engine Push Start/Stop Button Electrically Folding ORVM Automatic Climate Control Driver Seat Height Adjuster EAFETY High Speed Warning Alert ^A Key Left Reminder Headlamp On Reminder Dvertaking & Turn Indicator mmobilizer (Anti-theft Security System) Driver & Co-Driver Seat Belt Reminder Front Wiper and Washer Speed Sensing Auto Door Locking High-mount LED Stop Lamp Childproof Rear Doors | - | | | |
| Rear Power Windows Luggage Lamp Parcel Tray Engine Push Start/Stop Button Electrically Folding ORVM Automatic Climate Control Driver Seat Height Adjuster SAFETY High Speed Warning Alert [^] Key Left Reminder Headlamp On Reminder Dvertaking & Turn Indicator mmobilizer (Anti-theft Security System) Driver & Co-Driver Seat Belt Reminder Front Wiper and Washer Speed Sensing Auto Door Locking High-mount LED Stop Lamp Childproof Rear Doors Rear Parking Sensor | - | | \checkmark | |
| Rear Power Windows Luggage Lamp Parcel Tray Engine Push Start/Stop Button Electrically Folding ORVM Automatic Climate Control Driver Seat Height Adjuster SAFETY High Speed Warning Alert^ Key Left Reminder Headlamp On Reminder Overtaking & Turn Indicator mmobilizer (Anti-theft Security System) Driver & Co-Driver Seat Belt Reminder Front Wiper and Washer Speed Sensing Auto Door Locking High-mount LED Stop Lamp Childproof Rear Doors Rear Parking Sensor Security Alarm System | - | | \checkmark | |
| Rear Power Windows Luggage Lamp Parcel Tray Engine Push Start/Stop Button | - | | \checkmark | |

^If the vehicle's speed exceeds 80 km/h, then the primary level warning will beep twice every minute. If the speed goes above 120 km/h, the secondary level warning will keep beeping. If the vehicle's speed slows down to 118 km/h, primary warning will resume. If the vehicle is slowed down to 78km/h, speed alert warning will stop. This buzzer does not indicate any malfunction in the vehicle.



Dual Tone (Except Sigma & Delta)



Nexa Blue with Black Roof

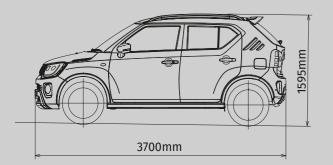


Nexa Blue with Silver Roof

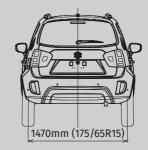


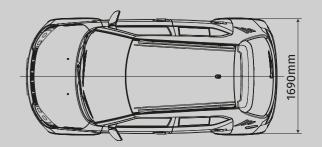
Lucent Orange with Black Roof

Maruti Suzuki India Limited reserves the right to change, without notice, price, colours, equipment specifications, and models and also to discontinue models and/or replace any part or accessory with any other product. Accessories and features shown in the pictures may not be a part of standard equipment and will differ according to the variant. Car colour may vary due to printing on paper. Any offers made will be subject to availability of the product. For more details, contact your nearest NEXA dealership.









NEXA www.nexaexperience.com

